

# SUBARU SOLTERRA ALL-ELECTRIC SUV





# POWER YOUR ADVENTURES WITH THE ALL-ELECTRIC SOLTERRA.

Solterra is no ordinary electric vehicle. This eye-catching SUV blends supreme safety and reliability with outstanding driving performance – for the ultimate electric vehicle experience.

The all-new Solterra is SUBARU's first fully electric SUV and is the most technologically advanced SUBARU yet.

Built on innovative all-electric architecture – the SUBARU e-Global Platform – it features SUBARU's core technology, dual motors and our renowned Permanent All-Wheel Drive System. For exceptional driving confidence on all surfaces and terrain, and in all conditions.

SUBARU builds cars that are Better Where It Matters. We have an unrivalled reputation for producing powerful, all-wheel-driving, safety-standard-setting, easy-off-roading, any-weather-driving, forever-lasting cars.

Solterra is a continuation of SUBARU's commitment to this philosophy – in an all-electric SUV.

You need a car that will perform, be safe, be practical and be reliable. Not just be electric. Solterra delivers on every level.

SUBARU Solterra fully electric SUV.
For style and substance.

Models shown are not UK specification.

E & 0.E.

# BUILT FOR EVERYDAY LIFE. AND SO MUCH MORE...

Take excitement to the next level. SUBARU's first fully electric SUV sets new standards (and the pace) for others to follow.

Keeping true to our Better Where It Matters philosophy, we've stepped everything up a gear to blend SUBARU's core DNA with electric technology, giving you the best of both worlds. So you can expect the same 5-star safety, go-anywhere capability and ever-dependable, rugged reliability that all our SUVs are renowned for – with zero emissions and a refined all-electric driving experience.

Solterra is built for everyday life. It has a range of up to 289\* miles and the ability to reach up to 80% charge in around 30 minutes^. Whether you're embarking on an epic adventure or another arduous school run, this fully electric SUV will get you there safely, securely and comfortably, giving you complete confidence at all times.

City streets or country tracks, dry or wet, warm or cold. Be prepared to effortlessly tackle any terrain in any weather. Corner with precise control. Experience an always-smooth ride. And enjoy every minute.



<sup>\*</sup>Range figures shown are combined WLTP and can vary significantly depending on factors such as selected grade, accessories fitted, driving style, weather conditions, speed or vehicle load. These figures may not reflect your real-life driving results.

<sup>^20-80%</sup> charge using public charging points with a 150kW fast-charging system.



# IMPRESSIVE PERFORMANCE. IN ANY WEATHER, ANYWHERE.

Solterra takes SUBARU's renowned all-weather, all-terrain technology to exciting new places.

Permanent AWD comes as standard, for maximum confidence and control. It's always working, continuously shifting power to the wheels that have the most traction to ensure exceptional road-holding at all times.

Couple that with the smooth linear output of the dual electric motors and optimal weight balance of the SUBARU e-Global Platform and Solterra offers outstanding capability in all conditions – with instant torque that further enhances already-impressive performance.

### **DUAL FUNCTION X-MODE WITH HILL DESCENT CONTROL**

Solterra features an upgraded version of SUBARU's built-in X-MODE AWD system that gives you added driving confidence on rough or steep terrain. On- or -off-road, you don't need to be an extreme driving expert. Simply press a button to enable easy navigation of deep mud, snow or even steep, slippery slopes – all in a controlled, calm, worry-free way. All you need to do is steer.

### DRIVING MODES: ECO/NORMAL/POWER

Solterra offers three drive modes – ECO, NORMAL and POWER – so you can change the way your car responds on acceleration. POWER mode enables you to take advantage of the instant torque and unique agility offered by a fully electric vehicle, while in ECO mode, the accelerator responds more gently to preserve power and range.





### GREAT GROUND CLEARANCE BY DESIGN

Despite its low centre of gravity, Solterra has a minimum ground clearance of 210mm. So you can easily take it places traditional electric vehicles typically can't go – such as over rutted tracks and through local floods or snowfalls, for example. This SUV's approach, departure and ramp angles are all calculated to protect both body and battery.



Models shown are not UK specification.

## **NEW POWER. NEW POSSIBILITIES.**

Powering a car with electricity opens a new world of possibilities. Solterra offers the unique benefits of being built on the all-new SUBARU e-Global Platform. Our first electric vehicle (EV) also boasts a newly developed high-capacity battery and a heat pump fitted as standard - to maximise the driving range in all conditions. Meanwhile, front and rear eAxle motors deliver better handling, greater safety and the quiet response only an EV can provide.





#### **E-SUBARU GLOBAL PLATFORM**

Solterra is built on the all-new SUBARU e-Global Platform - the most rigid vehicle platform we've ever built, featuring strategic crumple zones and a reinforced structure for confidence-inspiring crash protection. As a result, this SUV offers a unique driving experience in a battery-powered EV. With a low centre of gravity due to its flat battery unit being placed directly beneath the vehicle, the design features of this platform work together to provide even more enjoyment and peace of mind, for drivers and passengers alike.

### **RESPONSIVE POWER UNIT (MOTOR/BATTERY)**

Solterra uses front and rear eAxle motors for instantaneous delivery of full torque for powerful, quick response and linear acceleration. S PEDAL DRIVE enables dynamic acceleration/deceleration control, so you can opt to just use the accelerator pedal to increase and decrease speed to help reduce fatigue on long journeys. Paddle Shifters that sit behind the steering wheel also allow the driver to easily adjust the level of regenerative braking. The battery temperature is also controlled by a water-cooling system to secure stable performance.

## INNOVATIVE BATTERY AND HEAT MANAGEMENT SYSTEM

Boasting a newly developed high-capacity battery and innovative heat management system, Solterra features a heat pump fitted as standard to maximise the driving range in all conditions – even when you have the heating running in colder months. This allows our all-electric SUV to be used daily with a competitive cruising range. To further improve longevity, the battery structure and charge control have been developed with the aim of achieving a 90%\* range retention rate after 10 years.

#### IMPRESSIVE RANGE AND CHARGING

With a fully charged battery, all-new Solterra can achieve a range of up to 289° miles. Recharging is simple and convenient, with a variety of options, both at home and on the go. When you're out and about, use rapid public charging to reach 80% charget in around 30 minutes with a 150 kW fast-charging system. Back at base, you can opt to charge at a cost-effective time through a wallbox installed at home to reach 80% charge\* in 7-8 hours or simply plug into an available mains socket.







<sup>\*</sup>The battery capacity retention ratio may decrease depending on the customer's usage environment (such as weather and traffic conditions) and driving method (for example, sudden acceleration or use of air conditioning).

<sup>^</sup>Range figures shown are combined WLTP and may not reflect real-life driving results, range achieved will depend on factors such as selected grade, accessories fitted, driving style, weather conditions, speed or vehicle load. Figures shown are based on a fully charged battery.

<sup>\*30-</sup>minute charging time based on using public charging points with a 150kW DC fast-charging system. Home charging time based on using a 7kW AC charger. Both based on charging from 20-80%. Times will depend on various factors, including temperature, state of the battery, level of charge, state of and capabilities of the charging unit and power supply. Charging times will also be affected once charging passes 80% - charging will slow to protect the battery's longevity. To preserve the usable capacity of the battery, it is recommended to set a charging target of 80% for everyday use (charge to 100% for longer journeys).

Models shown are not UK specification.

E & 0.E.

# ADVANCED SAFETY FOR ULTIMATE PEACE OF MIND.

## SUBARU SAFETY SENSE

At SUBARU, we believe all-around safety is essential – not an optional extra – and it is our ambition to eliminate traffic accident deaths involving SUBARU vehicles by 2030.

An important part of that is pre-collision safety: making every effort to ensure an accident never happens in the first place. That's why we created SUBARU Safety Sense\* and Advanced Safety Technology for the Solterra, a cutting-edge driving support system that sets new standards for safety performance.

Like a second pair of eyes for the road ahead, Safety Sense uses a wide-angled monocular camera with a high-resolution sensor and radar to precisely determine shape, speed and distance – meaning it not only detects vehicles but also motorbikes, bicycles and pedestrians. When a potential hazard is identified, it warns the driver (and even applies the brakes, if necessary) to help avoid an accident.

Solterra also features a full suite of innovative collision prevention and avoidance systems, as well as the SUBARU e-Global Platform, our most rigid platform ever, giving the driver ultimate peace of mind.





#### 01. PRE-COLLISION SYSTEM (PCS)

The Pre-Collision System scans the road ahead for vehicles, pedestrians and cyclists, and recognises when there's a possibility of a collision. If a potential collision is detected, the system activates visual and audible warnings to alert the driver. If the driver fails to take evasive action, the brakes will be applied automatically to either prevent an accident entirely or reduce the severity of an impact, depending on speed.




#### 04. ROAD SIGN ASSIST (RSA)

Road Sign Assist recognises the road signs ahead and displays the applicable speed limit or overtaking restrictions on the instrument panel. If the driver isn't following a road sign indication, the system will provide a visual and audible warning, helping to prevent unintended speeding violations.



Dynamic Radar Cruise Control allows the driver to set vehicle speed and distance to the car in front. It constantly monitors distance and speed, then adjusts the speed accordingly to remain in line with the traffic flow. Designed for use on motorways and similar roads, DRCC improves driver comfort and convenience on long drives.



#### 03. LANE TRACING ASSIST (LTA)

When Dynamic Radar Cruise Control is in use and registering lane markers or a preceding vehicle, Lane Tracing Assist holds a driving position near the centre of the lane or assists with steering to keep following the vehicle in front.



#### 05. SAFE EXIT ASSIST (SEA) SYSTEM

When Solterra is stationary, a rear radar detects vehicles or bicycles approaching from behind and alerts the driver to potential collisions while exiting the car with a warning light in the door mirror. If a door is still opened, an audible warning activates to alert the driver.



#### 06. PARKING SUPPORT BRAKE (PSB)

A camera detects the presence of pedestrians in Solterra's path when the vehicle departs or is reversing and warns the driver with an audio alert. If the system judges that a collision is about to happen, it automatically applies the brakes to avoid or reduce injuries or damage.

<sup>\*</sup>SUBARU Safety Sense is a driving support system which may not operate optimally under all driving conditions or for all objects. The driver is always responsible for safe and attentive driving and observance of traffic regulations. See Owner's Manual for complete details on system operation and limitations for SUBARU Safety Sense including functions in this brochure.

For illustration purposes only. Not actual measurements.

Models shown are not UK specification.



# SPACE TO ENJOY. SPACE TO EXPLORE.

Solterra has the capacity and room for any adventure. On main roads or off beaten tracks, close to home or further afield, our first all-electric SUV is an always-keen companion.

For SUBARU, practicality is almost as important as reliability – and Solterra has plenty to offer. This is a vehicle that's both modern and full of convenient, comfortable features. With 60/40 split fold-down rear seats and a large boot, you can easily bring along all the gear you need for any type of trip.



Solterra offers a wide-opening cargo area, with a flat floor for convenient loading/unloading of bulky items, an impressive capacity of up to 452 litres\* – and a handy home for your charging cables under the boot floor.



### **POWER TAILGATE**

The power tailgate allows instant access to the boot at the push of a button inside the car or on the key fob. The inner lock switch lets you smoothly close the tailgate and lock all doors at once.

\*452 litres of cargo space in the Limited version, 441 litres in the Touring version. Models shown are not UK specification.



### **TONNEAU COVER**

The tonneau cover provides privacy for luggage and other possessions stowed in the boot of your car and helps prevent theft. When not in use, it stores neatly under the boot floor.

E & 0.E.

# PREMIUM COMFORT. ELEGANTLY DESIGNED.

Due to its long wheelbase and flat floor, Solterra offers ample passenger space for all, plus generous leg room in the rear. The innovative cockpit layout is designed for greater visibility and the panoramic sunroof provides a light and open cabin, making our AWD electric SUV feel much larger than it is. The ride is quiet, smooth and comfortable – so everyone arrives refreshed, however long the journey.



## FIXED PANORAMIC ROOF (WITH ELECTRIC SUNBLIND)\*

Solterra has a stunning panoramic roof, complete with electric sunblind, which allows light to flood into the cabin making it feel light and airy, and a pleasurable place to be.



## FLOATING CENTRE CONSOLE

The advanced floating design of Solterra's centre console's is inspired by the adoption of shift-by-wire. A versatile open storage area lies below, and all controls are laid out for ease of use.



## LEATHER SEATS (SYNTHETIC)\*

Enjoy a touch of luxury on every type of trip. Solterra's stylish leather seats are designed to provide extra comfortable support and stability for longer journeys.



## HEATED STEERING WHEEL AND SEATS

Sometimes, little things make a big difference to the driving experience. Solterra's heated steering wheel and heated front and rear seats take the chill out of winter journeys.



## PADDLE SHIFTERS

Enjoy instant control of regenerative braking levels to suit the driving conditions without taking your hands off the steering wheel. Simply select from four different levels using the paddle switches conveniently located behind the steering wheel.





# **ENHANCED** VISIBILITY AND INFOTAINMENT.

All-new Solterra keeps you fully informed at every corner and entertained at every turn. It comes with enhanced visibility technology fitted as standard and features our most advanced infotainment system yet. Simply touch, swipe or drag to easily navigate the large, intuitive 12.3-inch touchscreen display – or use your voice instead. You can even wirelessly charge your smartphone in the centre console while you safely operate the hands-free connection and enjoy your favourite apps and content.



## 12.3" TOUCHSCREEN DISPLAY

Solterra's large central display combines high visibility with Solterra features wireless connectivity for Apple CarPlay Live images from cameras mounted around the vehicle low reflectivity for maximum readability. It is thoughtfully and wired Android Auto™ integration, allowing you to the greatest ease of use.



## DIGITAL REAR VIEW MIRROR

When reversing, the live image from Solterra's rear-facing camera is displayed on the digital rear view mirror to give the driver a clear view behind the car, unobstructed by passengers or bad weather.





APPLE CARPLAY™ AND ANDROID AUTO™

## HARMAN KARDON® AUDIO SYSTEM\*

Enjoy a premium in-car soundstage with 8 high-efficiency Harman Kardon® speakers, an optimised amplifier and a subwoofer for true bass reproduction.



### PANORAMIC VIEW MONITOR

are displayed on the central screen, providing high-quality positioned to enhance the feeling of space while enabling make phone calls and dictate text messages hands-free, 360-degree visual support for enhanced convenience and safety when parking and reversing.



## WIRELESS PHONE CHARGING\*

Wirelessly charge your smartphone in the centre console while you safely use the hands-free functionality to control everything from playing music to changing the air-conditioning settings.

Models shown are not UK specification.

# GREAT CONNECTIVITY. SUPREME CONVENIENCE.

Stay connected on the go, wherever you go – and discover a whole new level of connectivity and convenience. Connected to both the vehicle itself and the in-car multimedia system, the SUBARU Care app runs on your smartphone and/or tablet. It enables you to remotely access and control a whole range of information and functions, keeping you connected with your Solterra – even when you're not in it.





## **REMOTE CHARGING**

Remotely control charging your Solterra from the palm of your hand with the SUBARU Care app. You can not only check the battery status and track charging progress, but also schedule your charging time so you can take advantage of cheaper off-peak electricity tariffs.



## **EMERGENCY E-CALL**

In the event of an emergency on the road, Solterra will automatically send an SOS signal for help if the airbags are deployed, giving you extra peace of mind. Or you can press the manual SOS button to call the emergency services directly to report an accident. Help will be sent to the GPS location of your vehicle.

# SUBARU CARE APP FEATURES.

## **CHARGING NETWORK**

Plan journeys with ease and peace of mind by locating charging stations based on your location or along the planned route.

## REMOTE AIR CONDITIONING

Your Solterra, your way. That's the beauty of remote climate control, which lets you schedule the car to be pre-heated or pre-cooled at a specific time, so you'll always head off in absolute comfort. Ideal for cold winter mornings or hot summer days.

## REMOTE SECURITY CHECK

Use the app to remotely check if Solterra's doors are securely locked and the windows closed. If there's a problem, the app will enable you to lock the doors without even having to leave your house.

## FIND MY CAR

Locate your Solterra wherever you parked it or spot it in a busy car park by activating its hazard lights for 30 seconds. You can even share the vehicle location with others via various messaging platforms.

## **DRIVING ANALYTICS**

Access and learn from data insights on your trips to improve your driving for better efficiency. The app gives you access to trip information about average speed, distance, duration, etc.

## **WARNING LIGHTS**

Use the app to access user-friendly explanations of what the various warning lights in your vehicle mean, along with colour-coded levels of urgency and suggestions for next steps.

Models shown are not UK specification.

## LINE-UP

## SOLTERRA LIMITED

DIMENSIONS	LxWxH: 4690x1860x1650 mm
MOTOR	Permanent magnet synchronous mot
MAX POWER OUTPUT	160 kW
MAX TORQUE	168.5 Nm
MAIN DRIVE BATTERY	Lithium-ion battery
BATTERY CAPACITY	71.4 kWh
VOLTAGE	355.2 V
CHARGING AC POWER	7.0kW/Type 2 Charging Port
CHARGING DC POWER (FAST CHARGING)	150kW/CCS Charging Port
DRIVETRAIN	Permanent AWD



Precious Metal



SOLTERRA TOURING

DIMENSIONS	LxWxH: 4690x1860x1650 mm
MOTOR	Permanent magnet synchronous r
MAX POWER OUTPUT	160 kW
MAX TORQUE	168.5 Nm
MAIN DRIVE BATTERY	Lithium-ion battery
BATTERY CAPACITY	71.4 kWh
VOLTAGE	355.2 V
CHARGING AC POWER	7.0kW/Type 2 Charging Port
CHARGING DC POWER (FAST CHARGING)	150kW/CCS Charging Port
DRIVETRAIN	Permanent AWD



Dark Blue Mica



Models shown are not UK specification.

## **KEY FEATURES**









### 01. 7" DIGITAL INSTRUMENT CLUSTER

The top-mounted 7" LCD meter display features an advanced hoodless design. Positioned above the steering wheel, its layout provides greater visibility and minimises eye movement, helping the driver to stay focused on the road.

## 02. 20" ALLOY WHEELS\*

With a rugged appearance, aerodynamic design and high-quality finish, distinctive alloy wheels make the Solterra stand out.

#### 03. ADAPTIVE HIGH BEAM SYSTEM

An Adaptive Driving Beam with 12 independent LED chips shapes your high beams around objects to provide optimal night-time visibility, without dazzling oncoming drivers.

## 04. ROTARY SHIFTER

The shift-by-wire system ensures smart shifting. Not only is it possible to switch gear with the touch of a finger, but you can also put Solterra into Park with a single touch. In addition, when the power switch is turned off, the car automatically switches to P position.

#### 05. REAR SPOILERS

Solterra's distinct twin ducktail spoilers and lower diffusers ensure excellent aerodynamic performance and create a look that's unique to this all-electric SUV.

# \*Touring model only. Models shown are not UK specification. E & O.E.

## 06. HEATED FRONT AND REAR SEATS

Passengers in both the front and rear of Solterra benefit from the comfort of seat heating, with three temperature settings.

### **07. DRIVER MONITOR SYSTEM**

Solterra's Driver Monitor System supports safer driving, as well as offering a more comfortable, personalised experience. It can recognise up to four people (three drivers and one guest) to provide customised settings.

## 08. REVERSING CAMERA\*

When you engage reverse gear, the reversing camera displays a live colour image along with guidelines to assist in parking manoeuvres. The passenger-side door mirror also automatically tilts down for better kerb visibility when reverse gear is selected.

## 09. KEYLESS ENTRY & PUSH BUTTON START SYSTEM

With the key fob in your possession, you can unlock the boot or front doors by simply gripping the handle and start the vehicle with just a push of a button.

## 10. USB PORTS

Four USB ports, two at the front and two at the rear, enable convenient charging of smartphones and tablets, from anywhere in the vehicle.

### 11. BOOT STORAGE

Solterra offers impressive boot capacity – with an additional 10L storage space adopted under the deck for a toolbox or the car's charging cable.













22

## **EXTERIOR COLOURS & ACCESSORIES**







Dark Blue Mica









Harbor Mist Grey Pearl


Midnight Black

Harbor Mist Grev Pearl/Black Roof\*

## **SEAT MATERIALS**

Black Fabric (LIMITED)

Emotional Red\*



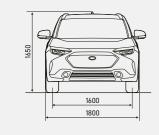
Black Leather (Synthetic) (TOURING)

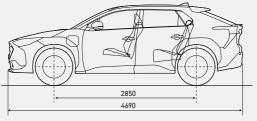


\*Touring model only. Models shown are not UK specification.

## **DIMENSIONS**

Dimensions are measured in accordance with standard measurement of SUBARU CORPORATION.





## PERSONALISE YOUR RIDE

While every Solterra comes generously equipped, SUBARU accessories are the perfect way to tailor your SUBARU to your life and your style. Whether you want to add convenience, enhance functionality, or personalise your Solterra's appearance, SUBARU accessories are designed to provide the same fit and quality as your SUBARU vehicle. For more details, ask for the accessory brochure or visit your nearest SUBARU dealer.





Splash Guards

Side Sill Plates (Stainless)

Boot Flap





Rear Seat Back Protector

Cargo Tray

Rear Bicycle Holder

Not all features, options, or packages are available for all models and regions. See your specification sheet for availability. Please contact your local authorised SUBARU dealer for more details.

SUBARU CORPORATION reserves the right to alter specifications and equipment without notice. Details of specifications, equipment, colour availability and the accessory line-up are subject to suit local conditions and requirements. Please inquire at your local dealer for details of any changes that might be required for your area.





Visit the SUBARU UK website for the latest information about the SUBARU range.

subaru.co.uk



Subscribe to our channel to see the latest SUBARU videos.

youtube.com/officialsubaruuk





Stay connected with the SUBARU UK community and be the first to hear the latest news directly from SUBARU.

facebook.com/officialsubaruuk twitter.com/subaruuk

## STANDARD FEATURES

LIMITED   TOURING All-Electric SUV		Perman	ent AWD
Battery Capacity: 71.4 kWh DC Charging Rate: 150 kW (CCS)  AC Charging Rate: 7.0 kW (Type 2) Heat Pump Paddle Shifters behind Steering Wheel (for Adjustment of Regenerative Braking) Charging Cable: Type 2 to Type 2 Charging Cable: Type 2 to UK Domestic Plug EXTERIOR  18" Alloy Wheels with Aero Wheel Covers 10" Alloy Wheels Wheel Wheel Wheel Covers 10" Alloy Wheels Wheel Wheel Wheel Covers 10" Alloy Wheels Whe	Item	LIMITED	TOURING
Battery Capacity: 71.4 kWh  DC Charging Rate: 150 kW (CCS)  • • AC Charging Rate: 7.0 kW (Type 2)  Heat Pump  Paddle Shifters behind Steering Wheel (for Adjustment of Regenerative Braking)  Charging Cable: Type 2 to Type 2  Charging Cable: Type 2 to UK Domestic Plug  EXTERIOR  18° Alloy Wheels with Aero Wheel Covers  O'Alloy Wheels  Wheel Arch Extensions  Auto On / Off Headlights  Auto On / Off Headlights  Automatic Rain-Sensing Windscreen Wipers  LED Daytime Running Lights  Adaptive High Beam System (AHS) (x12 Independent LED Chips)  Headlight Washers  Front LED Fog Lights  Rear Spoiler  Power-Folding Door Mirrors  Fixed Panoramic Roof (with Electric Sunblind)  Privacy Glass  Roof Rails  SEATING & TRIM  Leather Wrapped Steering Wheel  Heated Steering Wheel  Heated Front Seats  Heated Rear Seats  Fabric Seats  Heated Front Seats  Leather Seats (Synthetic)  Electric Driver's Seat with Memory Function  Electric Driver's Seat with Memory Function  Electric Driver's Seat  Lumbar Support on Driver's Seat  60/40 Split Folding Rear Seats  60/40 Split Folding Rear Seats  60/40 Split Folding Rear Seats		All-Elec	tric SUV
DC Charging Rate: 150 kW (CCS) AC Charging Rate: 7.0 kW (Type 2) + Charging Rate: 7.0 kW (Type 2) + Charging Cable: Type 2 to Type 2 - Charging Cable: Type 2 to UK Domestic Plug  EXTERIOR 18" Alloy Wheels with Aero Wheel Covers - CO" Alloy Wheels With Aero Wheel Covers - CO" Alloy Wheels - CO" Alloy			
AC Charging Rate: 7.0 kW (Type 2) Heat Pump Paddle Shifters behind Steering Wheel (for Adjustment of Regenerative Braking) Charging Cable: Type 2 to Type 2 Charging Cable: Type 2 to UK Domestic Plug EXTERIOR  18" Alloy Wheels with Aero Wheel Covers 20" Alloy Wheels Wheel Arch Extensions Auto 0n/Off Headtights Automatic Rain-Sensing Windscreen Wipers LED Daytime Running Lights Adaptive High Beam System (AHS) (x12 Independent LED Chips) Headlight Washers Front LED Fog Lights Front LED Fog Lights Power-Folding Door Mirrors Fixed Panoramic Roof (with Electric Sunblind) Privacy Glass Roof Rails SEATING & TRIM Leather Wrapped Steering Wheel Heated Front Seats Headted Front Seats Headted Front Seats Leather Seats (Synthetic) Leather Varapped Steering Wheel Heated Front Seats Leather Seats (Synthetic) Leather Seats (Synt		•	•
Heat Pump Paddle Shifters behind Steering Wheel (for Adjustment of Regenerative Braking) Charging Cable: Type 2 to Type 2 Charging Cable: Type 2 to UK Domestic Plug  EXTERIOR  18" Alloy Wheels with Aero Wheel Covers  - 20" Alloy Wheels with Aero Wheel Covers  • Wheel Arch Extensions Auto On/Off Headtlights Automatic Rain-Sensing Windscreen Wipers  LED Daytime Running Lights - • Adaptive High Beam System (AHS) (x12 Independent LED Chips) + Headlight Washers Front LED Fog Lights - • Front LED Fog Lights - • Front ED Fog Lights - • Rear Spoiler - Power-Folding Door Mirrors Fixed Panoramic Roof (with Electric Sunblind) - rivacy Glass - • Roof Rails - * SEATING & TRIM  Leather Wrapped Steering Wheel + Heated Steering Wheel + Heated Front Seats - • Heated Rear Seats - • Fabric Seats - • Leather Seats (Synthetic) - • Electric Driver's Seat - • Electric Driver's Seat with Memory Function - • Electric Driver's Seat with Memory Functi		•	•
Paddle Shifters behind Steering Wheel [for Adjustment of Regenerative Braking]  Charging Cable: Type 2 to Type 2  Charging Cable: Type 2 to UK Domestic Plug  EXTERIOR  18" Alloy Wheels with Aero Wheel Covers  - 20" Alloy Wheels with Aero Wheel Covers  Wheel Arch Extensions  Auto On/Off Headlights  Automatic Rain-Sensing Windscreen Wipers  LED Daytime Running Lights  Adaptive High Beam System [AHS] [x12 Independent LED Chips]  Headlight Washers  Front LED Fog Lights  Rear Spoiler  Power-Folding Door Mirrors  Fixed Panoramic Roof [with Electric Sunblind]  Privacy Glass  Roof Rails  SEATING & TRIM  Leather Wrapped Steering Wheel  Heated Front Seats  Heated Front Seats  Leather Seats  Fabric Seats  Leather Seats [Synthetic]  Electric Driver's Seat with Memory Function  Electric Passenger Seat  Lumbar Support on Driver's Seat  60/40 Split Folding Rear Seats  • • • • • • • • • • • • • • • • • • •		•	•
Charging Cable: Type 2 to Type 2 Charging Cable: Type 2 to UK Domestic Plug  EXTERIOR  18" Alloy Wheels with Aero Wheel Covers  - 20" Alloy Wheels Wheel Arch Extensions Auto On/Off Headlights  Auto On/Off Headlights  Auto May Stem (AHS) [x12 Independent LED Chips]  Headlight Washers  Front LED Daytime Running Lights  Adaptive High Beam System (AHS) [x12 Independent LED Chips]  Headlight Washers  Front LED Fog Lights  Rear Spoiler  Power-Folding Door Mirrors  Fixed Panoramic Roof (with Electric Sunblind)  Privacy Glass  Roof Raits  SEATING & TRIM  Leather Wrapped Steering Wheel  Heated Steering Wheel  Heated Front Seats  Heated Rear Seats  - Electric Driver's Seat  Leather Seats (Synthetic)  Electric Driver's Seat  Lumbar Support on Driver's Seat  60/40 Split Folding Rear Seats  - Conditions (Seat Seat Seat Seat Seat Seat Seat Seat		•	•
Charging Cable: Type 2 to UK Domestic Plug  EXTERIOR  18" Alloy Wheels with Aero Wheel Covers  20" Altoy Wheels  Wheel Arch Extensions  Auto On/Off Headlights  Automatic Rain-Sensing Windscreen Wipers  LED Daytime Running Lights  Adaptive High Beam System (AHS) (x12 Independent LED Chips)  Headlight Washers  Front LED Fog Lights  Rear Spoiler  Power-Folding Door Mirrors  Fixed Panoramic Roof (with Electric Sunblind)  Privacy Glass  Roof Raits  SEATING & TRIM  Leather Wrapped Steering Wheel  Heated Steering Wheel  Heated Steering Wheel  Heated Front Seats  Heated Rear Seats  Fabric Seats  Leather Seats (Synthetic)  Electric Driver's Seat  Electric Driver's Seat with Memory Function  Electric Passenger Seat  60/40 Split Folding Rear Seats  60/40 Split Folding Rear Seats		•	•
### STERIOR  18" Altoy Wheels with Aero Wheel Covers  20" Altoy Wheels  40" Altoy Wheels  40" Altoy Wheels  50" Altoy Grain Sensing Windscreen Wipers  50" Auto On/Off Headlights  50" Auto On/Off Headlights  50" Auto Daytime Running Lights  50" Adaptive High Beam System (AHS) [x12 Independent LED Chips]  50" Adaptive High Beam System (AHS) [x12 Independent LED Chips]  50" Adaptive High Beam System (AHS) [x12 Independent LED Chips]  50" Adaptive High Beam System (AHS) [x12 Independent LED Chips]  60" Adaptive High Beam System (AHS) [x12 Independent LED Chips]  60" Adaptive High Beam System (AHS) [x12 Independent LED Chips]  60" Adaptive High Beam System (AHS) [x12 Independent LED Chips]  60" Altoy High Beam System (AHS) [x12 I		•	•
18" Alloy Wheels with Aero Wheel Covers  20" Alloy Wheels  Wheel Arch Extensions  Auto On/Off Headlights  Auto On/Off Headlights  Auto Michael Rain-Sensing Windscreen Wipers  LED Daytime Running Lights  Adaptive High Beam System (AHS) (x12 Independent LED Chips)  Headlight Washers  Front LED Fog Lights  Rear Spoiler  Power-Folding Door Mirrors  Fixed Panoramic Roof (with Electric Sunblind)  Privacy Glass  Roof Rails  SEATING & TRIM  Leather Wrapped Steering Wheel  Heated Steering Wheel  Heated Steering Wheel  Heated Front Seats  Pabric Seats  Fabric Seats  Electric Driver's Seat  Electric Passenger Seat  Electric Passenger Seat  Electric Passenger Seat  60/40 Split Folding Rear Seats		•	•
20" Alloy Wheels	EXTERIOR		
Wheel Arch Extensions	18" Alloy Wheels with Aero Wheel Covers	•	-
Auto On / Off Headlights  Automatic Rain-Sensing Windscreen Wipers  LED Daytime Running Lights  Adaptive High Beam System (AHS) (x12 Independent LED Chips)  Headlight Washers  Front LED Fog Lights  Rear Spoiler  Power-Folding Door Mirrors  Fixed Panoramic Roof (with Electric Sunblind)  Privacy Glass  Roof Rails  SEATING & TRIM  Leather Wrapped Steering Wheel  Heated Steering Wheel  Heated Front Seats  Heated Rear Seats  Fabric Seats  Leather Seats  Leather Seats (Synthetic)  Electric Driver's Seat with Memory Function  Electric Passenger Seat  Lumbar Support on Driver's Seat  Lumbar Support on Driver's Seat  Lumbar Support on Driver's Seat  60/40 Split Folding Rear Seats  • • • • • • • • • • • • • • • • • • •	20" Alloy Wheels	-	•
Automatic Rain-Sensing Windscreen Wipers  LED Daytime Running Lights  Adaptive High Beam System (AHS) (x12 Independent LED Chips)  Headlight Washers  Front LED Fog Lights  Rear Spoiler  Power-Folding Door Mirrors  Fixed Panoramic Roof (with Electric Sunblind)  Privacy Glass  Roof Rails  SEATING & TRIM  Leather Wrapped Steering Wheel  Heated Steering Wheel  Heated Front Seats  Heated Rear Seats  Fabric Seats  Leather Seats (Synthetic)  Electric Driver's Seat  Electric Passenger Seat  Lumbar Support on Driver's Seat  60/40 Split Folding Rear Seats	Wheel Arch Extensions	•	•
LED Daytime Running Lights  Adaptive High Beam System (AHS) (x12 Independent LED Chips)  Headlight Washers  Front LED Fog Lights  Rear Spoiler  Power-Folding Door Mirrors  Fixed Panoramic Roof (with Electric Sunblind)  Privacy Glass  Roof Rails  SEATING & TRIM  Leather Wrapped Steering Wheel  Heated Steering Wheel  Heated Front Seats  Heated Rear Seats  Fabric Seats  Leather Seats (Synthetic)  Electric Driver's Seat with Memory Function  Electric Passenger Seat  Lumbar Support on Driver's Seat  60/40 Split Folding Rear Seats	Auto On/Off Headlights	•	•
Adaptive High Beam System (AHS) (x12 Independent LED Chips)  Headlight Washers  Front LED Fog Lights  Rear Spoiler  Power-Folding Door Mirrors  Fixed Panoramic Roof (with Electric Sunblind)  Privacy Glass  Roof Rails  SEATING & TRIM  Leather Wrapped Steering Wheel  Heated Steering Wheel  Heated Front Seats  Heated Rear Seats  Fabric Seats  Leather Seats (Synthetic)  Electric Driver's Seat with Memory Function  Electric Passenger Seat  Lumbar Support on Driver's Seat  60/40 Split Folding Rear Seats	Automatic Rain-Sensing Windscreen Wipers	•	•
Headlight Washers  Front LED Fog Lights  Rear Spoiler  Power-Folding Door Mirrors  Fixed Panoramic Roof (with Electric Sunblind)  Privacy Glass  Roof Rails  ***  ***  ***  ***  ***  ***  **  **	LED Daytime Running Lights	•	•
Front LED Fog Lights  Rear Spoiler  Power-Folding Door Mirrors  Fixed Panoramic Roof (with Electric Sunblind)  - Fixed Panoramic Roof (with Electric Sunblind)  - Privacy Glass  Roof Rails  SEATING & TRIM  Leather Wrapped Steering Wheel  Heated Steering Wheel  Heated Front Seats  Heated Rear Seats  Fabric Seats  - Leather Seats (Synthetic)  Electric Driver's Seat  Electric Driver's Seat with Memory Function  Electric Passenger Seat  Lumbar Support on Driver's Seat  60/40 Split Folding Rear Seats	Adaptive High Beam System (AHS) (x12 Independent LED Chips)	•	•
Rear Spoiler Power-Folding Door Mirrors Fixed Panoramic Roof (with Electric Sunblind) - Privacy Glass Roof Rails SEATING & TRIM Leather Wrapped Steering Wheel Heated Steering Wheel Heated Front Seats Heated Rear Seats Fabric Seats Fabric Seats Leather Seats (Synthetic) Electric Driver's Seat Leumbar Support on Driver's Seat Lumbar Support on Driver's Seat  60/40 Split Folding Rear Seats	Headlight Washers	•	•
Power-Folding Door Mirrors  Fixed Panoramic Roof (with Electric Sunblind)  Privacy Glass  Roof Rails  SEATING & TRIM  Leather Wrapped Steering Wheel  Heated Steering Wheel  Heated Front Seats  Heated Rear Seats  Fabric Seats  Leather Seats (Synthetic)  Electric Driver's Seat with Memory Function  Electric Passenger Seat  Lumbar Support on Driver's Seat  60/40 Split Folding Rear Seats	Front LED Fog Lights	•	•
Fixed Panoramic Roof (with Electric Sunblind)  Privacy Glass  Roof Rails  SEATING & TRIM  Leather Wrapped Steering Wheel  Heated Steering Wheel  Heated Front Seats  Heated Rear Seats  Fabric Seats  Leather Seats (Synthetic)  Electric Driver's Seat with Memory Function  Electric Passenger Seat  Lumbar Support on Driver's Seat  60/40 Split Folding Rear Seats	Rear Spoiler	•	•
Privacy Glass  Roof Rails  SEATING & TRIM  Leather Wrapped Steering Wheel  Heated Steering Wheel  Heated Front Seats  Heated Rear Seats  Fabric Seats  Leather Seats (Synthetic)  Electric Driver's Seat  Lettric Driver's Seat with Memory Function  Electric Passenger Seat  Lumbar Support on Driver's Seat  60/40 Split Folding Rear Seats  •  •  •  •  •  •  •  •  •  •  •  •  •	Power-Folding Door Mirrors	•	•
Roof Rails  SEATING & TRIM  Leather Wrapped Steering Wheel  Heated Steering Wheel  Heated Front Seats  Heated Rear Seats  Fabric Seats  Leather Seats   Electric Driver's Seat  Lettric Driver's Seat with Memory Function  Electric Passenger Seat  Lumbar Support on Driver's Seat  60/40 Split Folding Rear Seats  •  •  •  •  •  •  •  •  •  •  •  •  •	Fixed Panoramic Roof (with Electric Sunblind)	-	•
SEATING & TRIM  Leather Wrapped Steering Wheel  Heated Steering Wheel  Heated Front Seats  Heated Rear Seats  Fabric Seats  Leather Seats (Synthetic)  Electric Driver's Seat  Electric Passenger Seat  Lumbar Support on Driver's Seat  60/40 Split Folding Rear Seats  •  •  •  •  •  •  •  •  •  •  •  •  •	Privacy Glass	•	•
Leather Wrapped Steering Wheel  Heated Steering Wheel  Heated Front Seats  Heated Rear Seats  Fabric Seats	Roof Rails	•	•
Heated Steering Wheel  Heated Front Seats  Heated Rear Seats  Fabric Seats  - Leather Seats (Synthetic)  Electric Driver's Seat  Electric Driver's Seat with Memory Function  Electric Passenger Seat  Lumbar Support on Driver's Seat  60/40 Split Folding Rear Seats  • • • • • • • • • • • • • • • • • •	SEATING & TRIM		
Heated Front Seats  Heated Rear Seats  Fabric Seats  Leather Seats (Synthetic)  Electric Driver's Seat  Electric Driver's Seat with Memory Function  Electric Passenger Seat  Lumbar Support on Driver's Seat  60/40 Split Folding Rear Seats  • • • •	Leather Wrapped Steering Wheel	•	•
Heated Rear Seats  Fabric Seats  Leather Seats (Synthetic)  Electric Driver's Seat  Electric Driver's Seat   Electric Passenger Seat  Lumbar Support on Driver's Seat  60/40 Split Folding Rear Seats  • • • • • • • • • • • • • • • • • •	Heated Steering Wheel	•	•
Fabric Seats	Heated Front Seats	•	•
Leather Seats (Synthetic)       -       •         Electric Driver's Seat       •       •         Electric Driver's Seat with Memory Function       -       •         Electric Passenger Seat       -       •         Lumbar Support on Driver's Seat       •       •         60/40 Split Folding Rear Seats       •       •	Heated Rear Seats	•	•
Electric Driver's Seat  Electric Driver's Seat with Memory Function  Electric Passenger Seat  Lumbar Support on Driver's Seat  60/40 Split Folding Rear Seats  • • • • • • • • • • • • • • • • • •	Fabric Seats	•	-
Electric Driver's Seat with Memory Function  Electric Passenger Seat  -  Lumbar Support on Driver's Seat  60/40 Split Folding Rear Seats  -  60/40 Split Folding Rear Seats	Leather Seats (Synthetic)	-	•
Electric Passenger Seat         -         •           Lumbar Support on Driver's Seat         •         •           60/40 Split Folding Rear Seats         •         •	Electric Driver's Seat	•	•
Lumbar Support on Driver's Seat     •       60/40 Split Folding Rear Seats     •	Electric Driver's Seat with Memory Function	-	•
60/40 Split Folding Rear Seats	Electric Passenger Seat	-	•
	Lumbar Support on Driver's Seat	•	•
Recline Function on Rear Seats   • •	60/40 Split Folding Rear Seats	•	•
	Recline Function on Rear Seats	•	•

	Permanent AWD	
Item	LIMITED	TOURING
	All-Elec	tric SUV
COMFORT & CONVENIENCE		
Front & Rear Power Windows (One-Touch Ascend & Descend)	•	•
Remote Control Central Locking	•	•
Keyless Entry & Push Button Start System	•	•
Follow-Me-Home Lighting	-	•
7" Digital Instrument Cluster	•	•
Rear Seat Centre Armrest	•	•
Wireless Phone Charging	-	•
Height & Reach Adjustable Steering Wheel	•	•
Power Tailgate	•	•
Tonneau Cover	•	•
Tilting Passenger Door Mirror on Reverse Gear	-	•
Memory Function: Door Mirrors	-	•
CLIMATE CONTROL		
Dual-Zone Automatic A/C with Anti-Dust Filter	•	•
Heated Door Mirrors	•	•
Windscreen Wiper De-Icer	•	•
ENTERTAINMENT		
SUBARU Infotainment & Audio System: 6 Speakers	•	-
SUBARU Infotainment & Harmon/Kardon Audio System: 8 Speakers & Subwoofer	-	•
12.3" Multifunction Colour Touchscreen Display	•	•
Wireless Apple CarPlay™	•	•
Wired Android Auto™	•	•
DAB Radio	•	•
Satellite Navigation	•	•
Bluetooth®	•	•
x4 Type-C USB Ports (x2 in Row 1 & x2 in Row 2)	•	•
DRIVABILITY		
Permanent AWD (Dual Motor)	•	•
Dual Motor (80kW/Axle)	•	•
SUBARU e-Global Platform	•	•
X-MODE & Hill Descent Control	•	•
Driving Modes: ECO/NORMAL/POWER	•	•
Auto Vehicle Hold	•	•

E & 0.E.

## SPECIFICATIONS

E & 0.E.

	Perma	nent AWD
Item	LIMITED	TOURING
	All-Ele	ctric SUV
SAFETY & SECURITY		
SUBARU Safety Sense - includes:		
- Dynamic Radar Cruise Control (DRCC)		
- Pre-Collision System (PCS)		
- Emergency Steering Assist		
- Lane Departure Alert (LDA)		
- Lane Tracing Assist (LTA)		
- Blind Spot Monitor (BSM)	•	•
- Road Sign Assist (RSA)		
- Rear Cross Traffic Alert (RCTA)		
- Parking Support Brake (PSB)		
- Low-Speed Acceleration Suppression		
- Safe Exit Assist (SEA) System		
Driver Monitoring System	•	•
E-Call	•	•
Digital Rear View Mirror	•	•
Reversing Camera	•	•
Panoramic View Monitor (360 Degree Surround-View Camera)	•	•
Front SRS Airbags	•	•
Front Side SRS Airbags (Driver & Front Passenger)	•	•
Central SRS Airbag (Between Driver & Front Passenger)	•	•
Curtain Side SRS Airbags	•	•
Tyre Pressure Monitoring System (TPMS)	•	•
Thatcham Category 1 Alarm System with Engine Immobiliser	•	•
Tyre Repair Kit	•	•

		Permanent AWD	
Item		LIMITED	TOURING
		All-Electric SUV	
EV POWERTRAIN			
Electric Motor Setup	kW/axle		tor Setup: 80
	Motor Type	Permanent Magn	et Synchronous Moto
Front	Max. Power Output kW		80
	Max. Torque Nm		168.5
	Motor Type	Permanent Magn	et Synchronous Moto
Rear	Max. Power Output kW	80	
	Max. Torque Nm		168.5
Battery Type			ium-lon
Capacity	kWh		71.4
Voltage	V		355.2
Rated Capacity	Ah		201
Charging	AC Power		2 Charging Port
Charging	DC Power (Fast Charge)		S Charging Port
Charging Port Location			ht Wing
Electric Range (WLTP Combined)	miles	289	257
Energy Consumption (WLTP Combined)	kW/km	161	180
CHARGING			
Max. Power	PS		218
Max. Torque	Nm		336
Max. Speed	mph		100
Acceleration (0-62 mph)	sec.		6.9
CO <sub>2</sub> Emissions	Combined – WLTP g/km		0
DRIVETRAIN			0 1: 111/0 0
AWD Type		Active Iorque	Split AWD System
DIMENSIONS & WEIGHT			
Overall Length	mm		4,690
Overall Width (excl. Mirrors)	mm		1,860
Overall Height with Roofrails	mm		1,650
Wheelbase	mm		2,850
Ground Clearance	mm	150	211
Boot Volume	Seats Up litres	452	441
Seating Capacity	persons		5
Kerb weight	kg	2,015	2,040
Towing Capacity (Braked)	kg		750
Towing Capacity (Unbraked)	kg		750
CHASSIS			
Steering			ssisted Rack & Pinior
Suspension	Front		son Strut Type
<u>'</u>	Rear		/ishbone Type
Turning Circle at Tyre	m		11.2
Brakes	Front	Ventilated Discs	
	Rear		ated Discs
Tyre/Wheel Size		235/60R18	235/50R20





The service intervals for the SUBARU Solterra are every 12 months/9,000 miles, whichever comes sooner. \*SUBARU Solterra is covered by a 3 Year/60,000 miles (whichever is sooner) Manufacturer's Warranty (bumper to bumper). \*In addition, the EV Battery is covered by a 8 Year/100,000 miles (whichever is sooner) Warranty. Bodywork is covered by a 12 year Anti-Corrosion Warranty and paintwork is covered by a 3 Year/60,000 miles (whichever is sooner) Warranty. Added reassurance is provided by a comprehensive 3 Year Recovery and Assistance package valid in the UK and Europe. For general terms and conditions visit SUBARU.co.uk.

Technical data and equipment based on the latest information available at the time of printing. SUBARU (UK) Ltd reserves the right to make changes at any time, without notice, in colours, materials, design, prices, equipment and specifications and to discontinue models. Some images within this brochure depict left-hand drive models and may not match UK specification. Customers are advised to consult their SUBARU dealer on the precise details of warranties/guarantees and vehicles available for sale. Models specified are strictly subject to availability. Owing to the limitations of printing processes, the colours reproduced may not exactly match product colours. The contents of this brochure are the copyright of SUBARU (UK) Ltd. and may not be copied or displayed for commercial purposes without the express permission of SUBARU (UK) Ltd. & O.E.

For details of your nearest SUBARU dealer visit subaru.co.uk.